#### OCTOBER 9, 2015





#### **BENEATH THE DISTRICT**

A SUBWAY STATION STUDY

OFFICE OF STATE SENATOR DANIEL SQUADRON NY STATE SENATE

#### Acknowledgements

Many thanks go to the members of Senator Squadron's policy, operations and communications staff who contributed to the research and writing of this report.

In particular, we wish to recognize the dedicated interns who spent many days collecting survey data, often in sweltering underground heat. Special thanks go to: J. Bennett Saltzman, Shelley Wu, Ben Kaminoff, Ben Eisenstadt, Edward Glass, Max Skidelsky, Judy Lin, Sparkle Gillis, Alexander Sederholm, Cullen Gillespie, Hamish Grigor, Tiffany Yip, Alan Grotheer and Ethan Marcus.

#### **Table of Contents**

Executive Summary	3
Map of Subway Stations Surveyed	4
Methodology	5
Results	6
Conclusion	15
Subway Station Report Cards	18
Appendix A (List of Subway Stations)	72
Appendix B (Survey)	

#### **Executive Summary**

According to the Metropolitan Transportation Authority (MTA), an average of 5.6 million people use the subway each weekday, an all time high.<sup>1</sup> In the 26th State Senate District alone, an average of 724,516 riders<sup>2</sup> entered the subway system per day in 2014 an increase of 3 percent from 2013.<sup>3</sup> These numbers place great strain on existing infrastructure.

In response to numerous constituent complaints regarding the conditions of subway stations from across the district, this report addresses the physical manifestations of that

strain in the 26<sup>th</sup> Senate District.

A survey of the exterior (stairwells and lobby before turnstiles) and the interior (anything after the turnstiles) of subway stations serving the 26<sup>th</sup> Senate District revealed the following:

- 68% of stations exhibited interior ponding.
- 70% of stations exhibited interior trash accumulation.




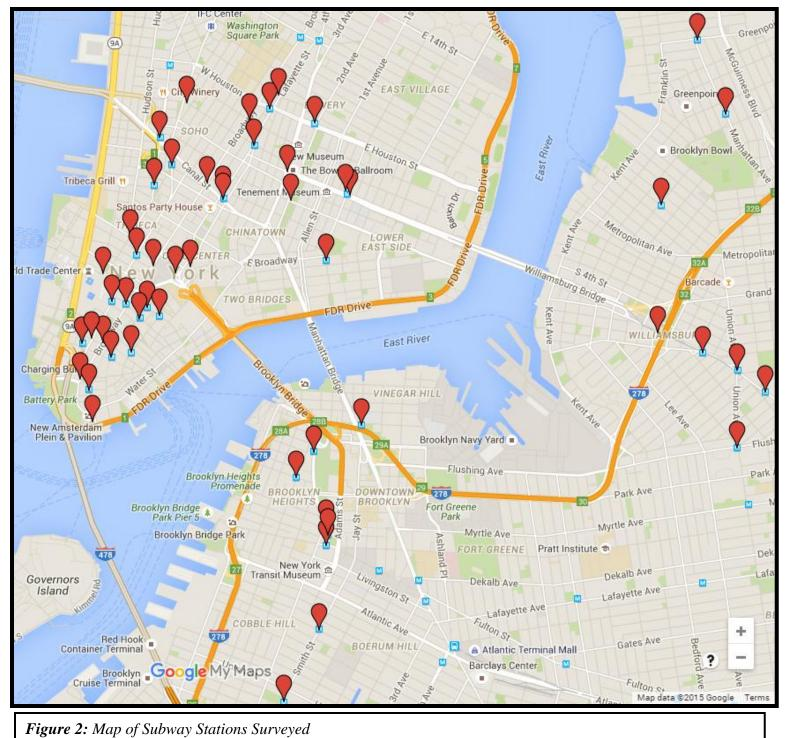
Figure 1: Basketball on the tracks at Chambers Street (J/Z)

- 43% of stations exhibited exterior deteriorating walls.
- 43% of stations exhibited exterior trash accumulation.
- Of those escalators and elevators that were not in service, 60% did not have signage indicating both when the escalator or elevator would be back in service and signage indicating alternative service options.

<sup>&</sup>lt;sup>1</sup> http://web.mta.info/nyct/facts/ridership/ <sup>2</sup> Ibid.

<sup>&</sup>lt;sup>3</sup> Ibid.

#### **Map of Subway Stations Surveyed**



#### Methodology

From July to August 2015, surveyors examined the 53 stations in Brooklyn and Manhattan that serve New York's 26th State Senate District. At each station, surveyors were asked to inspect both the exterior and interior for seven specific conditions: ponding, leaking water, graffiti, broken stairs, deteriorating walls, rodents, and trash.

For the purposes of this report, the exterior of the station is defined as any element of a subway station or entrance before entering the turnstiles. The exterior commonly consists of entrances (stairs, elevators, escalators) and a lobby. The interior of the station consists of everything past the turnstiles, including stairs, escalators, elevators, platforms, and tracks. In total, surveyors examined 372 staircases, 86 platforms, 29 elevators, and 21 escalators.

The following pages include "report cards" for each station, specifying the number of surveyed conditions that a subway station "failed." "Station failures" are specific conditions observed by surveyors.

### Results

#### **Top 5 Worst Subway Stations, Overall**

Rank	Station	Line	Conditions Observed (of 14)
1	Canal Street	1	11
<b>2(t)</b>	Borough Hall	2/3	10
<b>2(t)</b>	<b>Rector Street</b>	R	10
4	Broad Street	J/Z	9
<b>5(t)</b>	Broadway- Lafayette Street	B/D/F/ M	8
<b>5(t)</b>	Canal Street	A/C/E	8
5(t)	Franklin Street	1	8
5(t)	Second Avenue	F	8
<b>5(t)</b>	Wall Street	2/3	8

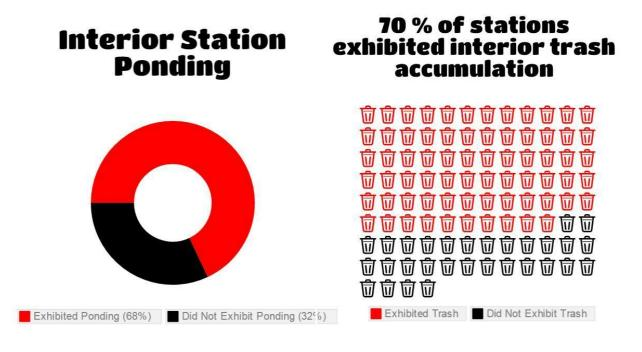
#### **Top 5 Worst Subway Stations, Exterior**

Rank	Station	Line	Conditions Observed (of 7)
1(t)	Canal Street	1	5
1(t)	Rector Street	R	5
1(t)	Canal Street	A/C/E	5
1(t)	Franklin Street	1	5
1(t)	Spring Street	C/E	5

#### **Top 5 Worst Subway Stations, Interior**

Rank	Station	Line	Conditions Observed (of 7)
1(t)	Canal Street	1	6
1(t)	Borough Hall	2/3	6
1(t)	Wall Street	2/3	6
1(t)	Chambers Street	J/Z	6
5(t)	Rector Street	R	5
5(t)	Broad Street	J/Z	5
5(t)	Broadway – Lafayette Street	B/D/F/M	5
<b>5(t)</b>	Second Avenue	F	5
<b>5(t)</b>	Fulton Street	J/Z	5
<b>5(t)</b>	South Ferry	1	5
5(t)	Bowery	J/Z	5
5(t)	East Broadway	F	5
5(t)	Park Place	2/3	5

#### Highlights



#### Escalator and Elevator Outages: Was there appropriate signage?




#### 43% of stations exhibited exterior trash accumulation

$\hat{\mathbb{D}}$
$\hat{\Box} \hat{\Box} \hat{\Box} \hat{\Box} \hat{\Box} \hat{\Box} \hat{\Box} \hat{\Box} $
$ \begin{array}{cccccccccccccccccccccccccccccccccccc$
0000000000000
© © © © © © © © © © © © © © © © © © ©

#### Highlights

#### 43% of stations exhibited exterior deteriorating walls

#### 42% of stations exhibited exterior graffiti

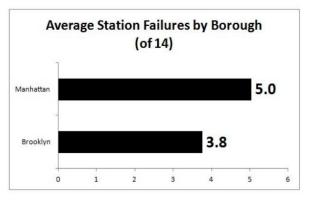


省省省 Ê Ê Ê 首 Ê Ê É Ê Ê Ê 首 首 省省 É 日 自省 首 Ê Ê В 首 È 省省省 首 首 ١Ê 日 Exhibited Grafiti No Graffiti

#### Average Station Failures By Line

Line	Average Station Failures (of 14)
BD	7
000	6.6
E	5.4
ACE	5.2
JZ	4.1
4 5 6	3.9
NQ R	3.7
G	3.5
Μ	3.3
C	3

Average Station Failures By Borough



### **Brooklyn Results**

				all?		wing.			ing	/		in the second	Jine .			sing		
			stoken		ate 19	osió	<b>Stall</b>		oron	and a start	Her		Rond		Se al	of of the		
		in the second	Se se			Profile in		00.3	No.	in the second		and the state	S AN		\$ <sup>0°</sup> 3	1 AN		
Station			/\$	eriot	/	$\mathbb{Z}$	Ther		/&	\$ <sup>0</sup>				- 43 <sup>40</sup>	/*	or all	\$ <sup>8</sup> /~	<i>%</i> /
Bedford Avenue (L)				$\mathbf{X}$		$\mathbf{X}$	X								3	0	3	
Bergen Street (F/G)			X	$\mathbf{X}$			X				X	$\mathbf{X}$	×	X	3	4	7	
Borough Hall (2/3)	X		X	$\boxtimes$	X	$\mathbf{X}$	X		X	$\mathbf{X}$			X	X	6	4	10	
Borough Hall (4/5)			X	$\mathbf{X}$			X		X	$\mathbf{X}$			X	$\mathbf{X}$	3	4	7	
Broadway (G)				$\mathbf{X}$		$\mathbf{X}$						$\mathbf{X}$		X	2	2	4	
Carroll Street (F/G)					$\mathbf{X}$	$\mathbf{X}$	X					$\mathbf{X}$	$\mathbf{X}$	$\mathbf{X}$	3	3	6	
Clark Street (2/3)				$\mathbf{X}$	X	$\mathbf{X}$	X								4	0	4	
Court Street (R)			X				X								2	0	2	
Flushing Avenue (G)				$\boxtimes$		$\mathbf{X}$									2	0	2	
Greenpoint Avenue (G)			X	$\mathbf{X}$											2	0	2	
Hewes Street (J/M)						$\mathbf{X}$									1	0	1	
High Street (A/C)	X			$\boxtimes$		$\mathbf{X}$						$\mathbf{X}$	X	$\boxtimes$	3	3	6	
Lorimer Street (J/M)				$\mathbf{X}$	X								X		2	1	3	
Marcy Avenue (J/M/Z)						$\mathbf{X}$							X		1	1	2	
Nassau Avenue (G)															0	0	0	
York Street (F)					X										1	0	1	

#### **Manhattan Results**

			1	ton's		aking.			aing			tail?	ating.			sine		3   3   3
		6	Jotes,	0	atel	205		Delet	alls	and a start of the	roter	300	2 Conte		See.	and a	Se la	
Otestica			-SPO	eilor	S. S.	Trief	15 Prieto		1.50	reilot	SIO	CT OF	6320			otal In	3	
Station Bleecker Street	$\square$	$\leftarrow$		$\leftarrow$	$\leftarrow$			$\leftarrow$	$\sim$		$\leftarrow$		$\leftarrow$					(
(6)						$\mathbf{X}$				$\mathbf{X}$		$\mathbf{X}$		X	1	3	4	
Bowery (J/Z) Bowling Green			X	$\mathbf{X}$	×	$\mathbf{X}$	X				_		_		5	0	5	
(4/5)															0	0	0	
Broad Street (J/Z)	X		X	$\mathbf{X}$		$\mathbf{X}$	X				X	$\mathbf{X}$	X	X	5	4	9	
Broadway - Lafayette Street (B/D/F/M)			X	X	X	X	X					X	X	X	5	3	8	
Brooklyn Bridge - City Hall (4/5/6)		$\mathbf{X}$			X	$\mathbf{X}$	X					×		X	4	2	6	
Canal Street (1)		X	X	X	X	X	X		X		X	×	X	X	6	5	11	
Canal Street (6)						X									1	0	1	
Canal Street (A/C/E)	_		X	$\mathbf{X}$			X		X		X	$\mathbf{X}$	$\mathbf{X}$	$\mathbf{X}$	3	5	8	
Canal Street (J/Z)			X	$\mathbf{X}$		$\mathbf{X}$									3	0	3	
Canal Street (N/Q/R)															0	0	0	
Chambers St (A/C)			X	$\mathbf{X}$											2	0	2	
Chambers Street (1/2/3)			X			X									2	0	2	
Chambers Street (J/Z)		$\mathbf{X}$	X	$\mathbf{X}$	X	$\mathbf{X}$	X								6	0	6	
City Hall (R)				X								X	X	X	1	3	4	
Cortlandt Street (R)										×	X				0	2	2	
Delancey Street (F)				×	X	$\mathbf{X}$									3	0	3	
East Broadway (F)		$\boxtimes$	X	×		$\mathbf{X}$	X								5	0	5	

#### Manhattan Results, Continued

				JAP 1		AN IN STATE			ang			Jail?	June .			sine		3 3 3
		/	Soler	4.00 A	Not Y	QOSIO	Grand and	and the second	oro	40	soter	Set 1	Pond		Si so	of all	100	
		Reflect P	1510	ion	and the second	AND IN	See 1	00 3	45	restor	10	and the second second	S SO		50.3		13	
Station	/	\$ <sup>\$\$</sup>	1	etion		Ζ	THE.		/4	10/ 4			Ζ	1 de to	/~	0 <sup>50</sup> /~	58/~	
Essex Street (J/M/Z)						$\mathbf{X}$									1	0	1	
Franklin Street (1)			X	$\mathbf{X}$		X			X	$\mathbf{X}$	X	$\mathbf{X}$		X	3	5	8	
Fulton Street (2/3)			$\mathbf{X}$	$\boxtimes$	$\mathbf{X}$	$\boxtimes$						$\mathbf{X}$	$\mathbf{X}$		4	2	6	
Fulton Street (4/5)			X			$\boxtimes$						$\mathbf{X}$	X		2	2	4	
Fulton Street (A/C)			X	$\mathbf{X}$		$\mathbf{X}$						$\mathbf{X}$	X		3	2	5	
Fulton Street (J/Z)			X	$\mathbf{X}$	X	$\mathbf{X}$	X					$\mathbf{X}$	X		5	2	7	
Grand Street (B/D)	$\mathbf{X}$			$\mathbf{X}$	$\mathbf{X}$	$\mathbf{X}$							$\mathbf{X}$	X	4	2	6	
Park Place (2/3)			X	$\mathbf{X}$	X	$\mathbf{X}$	X								5	0	5	
Prince Street (N/R)				$\mathbf{X}$		$\mathbf{X}$						$\mathbf{X}$		X	2	2	4	
Rector Street (1)		$\mathbf{X}$			X	$\mathbf{X}$	X					$\mathbf{X}$		X	4	2	6	
Rector Street (R) Second Avenue			X	X	X	X	X		X	_	X	X	X	X	5	5	10	
(F)		$\boxtimes$	X	X	X	$\mathbf{X}$	जि		_		_	$\mathbf{X}$	X	X	5	3	8	
South Ferry (1) Spring Street (6)			X	X	X	$\mathbf{X}$	X				_	_	X	X	5 3	1	6 4	
Spring Street				X	X				X		X	$\mathbf{X}$	X	X	2	5	7	
(C/E) Wall St (2/3)	X		X	$\mathbf{X}$	X	$\mathbf{X}$	X		X					X	6	2	8	
Wall St (4/5)						$\mathbf{X}$	X					$\mathbf{X}$	X	X	2	3	5	
Whitehall Street (R)			×	×		X							X		3	1	4	
World Trade Center (E)				$\mathbf{X}$			X		X						2	1	3	



*Figure 3: Example of Deteriorating Walls at Rector Street (R)* 



Figure 4: Example of Ponding in Borough Hall (2/3)



Figure 5: Example of Trash at Wall Street (4/5)

#### Conclusion

At the 53 stations surveyed serving the 26<sup>th</sup> Senate District, surveyors on average observed 4.5 of the 14 conditions surveyed. The most frequent problems were interior trash accumulation (70% of stations), interior ponding (68% of stations), exterior deteriorating walls (43% of stations), and exterior trash accumulation (43% of stations). Three stations [Borough Hall (2/3), Canal Street (1), Rector Street (R)] exhibited 10 or more of the 14 surveyed conditions.

To address these issues, the MTA should work with communities to address individual station improvements. This approach has worked at the East Broadway F Train Station. There, Senator Squadron, along with his colleagues in government and the community, successfully pushed the MTA to repair the broken escalator, repaint the station, repair aging stairs, and install wi-fi on the platform. The collaboration at this station between the MTA, elected officials, and



*Figure 6: Example of ponding and trash at Canal Street (A/C)* 

community stakeholders should be expanded as a model for community engagement at other stations in need of repair.

Stations can also be improved through Full Line Reviews. In 2009, Senator Squadron worked with the MTA to create the first-of-its-kind Full Line Review, leading to better service and cleaner stations for riders. Full Line Reviews have already been conducted on the F (2009), L (2012) and G (2014) lines, and a Full Line Review is currently being conducted on the A/C line, with results due by the end of 2015. On the three lines where Full Line Reviews have already been conducted, stations fared slightly better than those

that had not been part of a Full Line Review. Full Line Review stations showed 4 out of the 14 conditions surveyed, compared to 4.5 conditions on lines that have not had Full Line Reviews. Of the stations surveyed, 23% have already been included in a Full Line Review.<sup>4</sup>

In addition, to ensure the continued upkeep of stations, it is critical the MTA Capital Plan be fully funded. The current plan has a funding gap of nearly \$10 billion,<sup>5</sup> which could mean a reduction in station rehabilitations, station improvements, and regular upkeep. These funds are crucial, as 45% of the stations surveyed are scheduled to receive station improvements under the current version of the 2015-2019 capital plan, including a station renewal at the Borough Hall 4/5 station, which exhibited 7 of the 14 conditions surveyed.<sup>6</sup>

Subway ridership is at an all time high, placing great strain on existing infrastructure. That strain has manifested in our neighborhood stations, with more than two-thirds of stations surveyed showing interior ponding and trash accumulation, and nearly half of all stations showing exterior deteriorating walls and trash accumulation. The MTA must pursue an all-of-the-above approach, including community engagement, Full Line Reviews, and station improvements via the capital plan, to ensure that station maintenance is a priority going forward.

<sup>&</sup>lt;sup>4</sup> This does not include the A/C stations, whose Full Line Review results are expected by the end of 2015. <sup>5</sup> http://www.lohud.com/story/news/transit/2015/09/29/mta-budget-shortfall/73027868/

<sup>&</sup>lt;sup>6</sup> http://interactive.cbcny.org/nyct-station-conditions

# Subway Station Report Cards

## **Bedford Avenue (L)**

Observed	Interior	Exterior
Rats?		
Broken Stairs?		
Water Leaking?		
Ponding?	X	
Deteriorating Walls?	X	
Trash?	X	
Graffiti?		
Station Failures	3	0

#### **Total Station Failures: 3/14**

## Bergen Street (F/G)

Observed	Interior	Exterior
Rats?		
Broken Stairs?		
Water Leaking?	X	
Ponding?	X	X
Deteriorating Walls?	X	X
Trash?		X
Graffiti?		X
Station Failures	3	4

### **Total Station Failures: 7/14**

### **Bleecker Street (6)**

Observed	Interior	Exterior
Rats?		
Broken Stairs?		
Water Leaking?		X
Ponding?		
Deteriorating Walls?		X
Trash?	X	
Graffiti?		X
Station Failures	1	3

### **Total Station Failures: 4/14**

## Borough Hall (2/3)

Observed	Interior	Exterior
Rats?		
Broken Stairs?	X	X
Water Leaking?	X	X
Ponding?	X	
Deteriorating Walls?	X	X
Trash?	X	X
Graffiti?	X	
Station Failures	6	4

### **Total Station Failures: 10/14**

## Borough Hall (4/5)

Observed	Interior	Exterior
Rats?		
Broken Stairs?		X
Water Leaking?	X	X
Ponding?	X	
Deteriorating Walls?	X	X
Trash?		X
Graffiti?		
Station Failures	3	4

### **Total Station Failures: 7/14**

**Bowery (J/Z)** 

Observed	Interior	Exterior
Rats?		
Broken Stairs?		
Water Leaking?	X	
Ponding?	X	
Deteriorating Walls?	X	
Trash?	X	
Graffiti?	X	
Station Failures	5	0

#### **Total Station Failures: 5/14**

## **Bowling Green (4/5)**

Observed	Interior	Exterior
Rats?		
Broken Stairs?		
Water Leaking?		
Ponding?		
Deteriorating Walls?		
Trash?		
Graffiti?		
Station Failures	0	0

#### **Total Station Failures: 0/14**

### **Broad Street (J/Z)**

Observed	Interior	Exterior
Rats?		
Broken Stairs?	X	
Water Leaking?	X	
Ponding?	X	X
Deteriorating Walls?	X	X
Trash?	X	X
Graffiti?		X
Station Failures	5	4

#### **Total Station Failures: 9/14**

### **Broadway - Lafayette Street (B/D/F/M)**

Observed	Interior	Exterior
Rats?		
Broken Stairs?		
Water Leaking?	X	
Ponding?	X	
Deteriorating Walls?	X	X
Trash?	X	X
Graffiti?	X	X
Station Failures	5	3

#### **Total Station Failures: 8/14**

### Broadway (G)

Observed	Interior	Exterior
Rats?		
Broken Stairs?		
Water Leaking?		
Ponding?	X	
Deteriorating Walls?		X
Trash?	X	
Graffiti?		X
Station Failures	2	2

### **Total Station Failures: 4/14**

### **Brooklyn Bridge - City Hall (4/5/6)**

Observed	Interior	Exterior
Rats?	X	
Broken Stairs?		
Water Leaking?		
Ponding?		
Deteriorating Walls?	X	X
Trash?		
Graffiti?	X	X
Station Failures	4	2

#### **Total Station Failures: 6/14**

### Canal Street (1)

Observed	Interior	Exterior
Rats?	X	
Broken Stairs?		X
Water Leaking?	X	
Ponding?	X	X
Deteriorating Walls?	X	X
Trash?	X	X
Graffiti?	X	X
Station Failures	6	5

### **Total Station Failures: 11/14**

## **Canal Street (6)**

Observed	Interior	Exterior
Rats?		
Broken Stairs?		
Water Leaking?		
Ponding?		
Deteriorating Walls?		
Trash?	X	
Graffiti?		
Station Failures	1	0

### **Total Station Failures: 1/14**

### Canal Street (A/C/E)

Observed	Interior	Exterior
Rats?		
Broken Stairs?		X
Water Leaking?	X	
Ponding?	X	X
Deteriorating Walls?		X
Trash?		X
Graffiti?		X
Station Failures	3	5

#### **Total Station Failures: 8/14**

### Canal Street (J/Z)

Observed	Interior	Exterior
Rats?		
Broken Stairs?		
Water Leaking?	X	
Ponding?	X	
Deteriorating Walls?		
Trash?	X	
Graffiti?		
Station Failures	3	0

#### **Total Station Failures: 3/14**

## Canal Street (N/Q/R)

Observed	Interior	Exterior
Rats?		
Broken Stairs?		
Water Leaking?		
Ponding?		
Deteriorating Walls?		
Trash?		
Graffiti?		
Station Failures	0	0

#### **Total Station Failures: 0/14**

## **Carroll Street (F/G)**

Observed	Interior	Exterior
Rats?		
Broken Stairs?		
Water Leaking?		
Ponding?		
Deteriorating Walls?	X	X
Trash?	X	X
Graffiti?	X	X
Station Failures	3	3

#### **Total Station Failures: 6/14**

## Chambers St (A/C)

Observed	Interior	Exterior
Rats?		
Broken Stairs?		
Water Leaking?	X	
Ponding?	X	
Deteriorating Walls?		
Trash?		
Graffiti?		
Station Failures	2	0

### **Total Station Failures: 2/14**

### Chambers Street (1/2/3)

Observed	Interior	Exterior
Rats?		
Broken Stairs?		
Water Leaking?	X	
Ponding?		
Deteriorating Walls?		
Trash?	X	
Graffiti?		
Station Failures	2	0

#### **Total Station Failures: 2/14**

### **Chambers Street (J/Z)**

Observed	Interior	Exterior
Rats?	X	
Broken Stairs?		
Water Leaking?	X	
Ponding?	X	
Deteriorating Walls?	X	
Trash?		
Graffiti?	X	
Station Failures	6	0

#### **Total Station Failures: 6/14**

## City Hall (R)

Observed	Interior	Exterior
Rats?		
Broken Stairs?		
Water Leaking?		
Ponding?	X	
Deteriorating Walls?		X
Trash?		X
Graffiti?		X
Station Failures	1	3

### **Total Station Failures: 4/14**

## Clark Street (2/3)

Observed	Interior	Exterior
Rats?		
Broken Stairs?		
Water Leaking?		
Ponding?	X	
Deteriorating Walls?	X	
Trash?	X	
Graffiti?	X	
Station Failures	4	0

### **Total Station Failures: 4/14**

## **Cortlandt Street (R)**

Observed	Interior	Exterior
Rats?		
Broken Stairs?		
Water Leaking?		X
Ponding?		X
Deteriorating Walls?		
Trash?		
Graffiti?		
Station Failures	0	2

#### **Total Station Failures: 2/14**

## **Court Street (R)**

Observed	Interior	Exterior
Rats?		
Broken Stairs?		
Water Leaking?	X	
Ponding?		
Deteriorating Walls?	X	
Trash?		
Graffiti?		
Station Failures	2	0

### **Total Station Failures: 2/14**

## **Delancey Street (F)**

Observed	Interior	Exterior
Rats?		
Broken Stairs?		
Water Leaking?		
Ponding?	X	
Deteriorating Walls?		
Trash?	X	
Graffiti?	X	
Station Failures	3	0

#### **Total Station Failures: 3/14**

## East Broadway (F)

Observed	Interior	Exterior
Rats?	X	
Broken Stairs?		
Water Leaking?	X	
Ponding?	X	
Deteriorating Walls?	X	
Trash?	X	
Graffiti?		
Station Failures	5	0

#### **Total Station Failures: 5/14**

[44]

### Essex Street (J/M/Z)

Observed	Interior	Exterior
Rats?		
Broken Stairs?		
Water Leaking?		
Ponding?		
Deteriorating Walls?		
Trash?	X	
Graffiti?		
Station Failures	1	0

### **Total Station Failures: 1/14**

[45]

### Flushing Avenue (G)

Observed	Interior	Exterior
Rats?		
Broken Stairs?		
Water Leaking?		
Ponding?	X	
Deteriorating Walls?		
Trash?	X	
Graffiti?		
Station Failures	2	0

#### **Total Station Failures: 2/14**

## Franklin Street (1)

Observed	Interior	Exterior
Rats?		
Broken Stairs?		X
Water Leaking?	X	X
Ponding?	X	X
Deteriorating Walls?		X
Trash?	X	
Graffiti?		X
Station Failures	3	5

### **Total Station Failures: 8/14**

## Fulton Street (2/3)

Observed	Interior	Exterior
Rats?		
Broken Stairs?		
Water Leaking?	X	
Ponding?	X	
Deteriorating Walls?		
Trash?	X	X
Graffiti?	X	X
Station Failures	4	2

### **Total Station Failures: 6/14**

## Fulton Street (4/5)

Observed	Interior	Exterior
Rats?		
Broken Stairs?		
Water Leaking?	X	
Ponding?		
Deteriorating Walls?		
Trash?	X	X
Graffiti?		X
Station Failures	2	2

### **Total Station Failures: 4/14**

## Fulton Street (A/C)

Observed	Interior	Exterior
Rats?		
Broken Stairs?		
Water Leaking?	X	
Ponding?	X	
Deteriorating Walls?		
Trash?	X	X
Graffiti?		X
Station Failures	3	2

### **Total Station Failures: 5/14**

## Fulton Street (J/Z)

Observed	Interior	Exterior
Rats?		
Broken Stairs?		
Water Leaking?	X	
Ponding?	X	
Deteriorating Walls?	X	
Trash?	X	X
Graffiti?	X	
Station Failures	5	2

### **Total Station Failures: 7/14**

## Grand Street (B/D)

Observed	Interior	Exterior
Rats?		
Broken Stairs?	X	
Water Leaking?		
Ponding?	X	
Deteriorating Walls?		X
Trash?	X	X
Graffiti?	X	
Station Failures	4	2

### **Total Station Failures: 6/14**

### **Greenpoint Avenue (G)**

Observed	Interior	Exterior
Rats?		
Broken Stairs?		
Water Leaking?	X	
Ponding?	X	
Deteriorating Walls?		
Trash?		
Graffiti?		
Station Failures	2	0

#### **Total Station Failures: 2/14**

## Hewes Street (J/M)

Observed	Interior	Exterior
Rats?		
Broken Stairs?		
Water Leaking?		
Ponding?		
Deteriorating Walls?		
Trash?	X	
Graffiti?		
Station Failures	1	0

### **Total Station Failures: 1/14**

## High Street (A/C)

Observed	Interior	Exterior
Rats?		
Broken Stairs?	X	
Water Leaking?		
Ponding?	X	
Deteriorating Walls?		X
Trash?	X	X
Graffiti?		X
Station Failures	3	3

#### **Total Station Failures: 6/14**

## Lorimer Street (J/M)

Observed	Interior	Exterior
Rats?		
Broken Stairs?		
Water Leaking?		
Ponding?	X	
Deteriorating Walls?		
Trash?		X
Graffiti?	X	
Station Failures	2	1

### **Total Station Failures: 3/14**

[56]

### Marcy Avenue (J/M/Z)

Observed	Interior	Exterior
Rats?		
Broken Stairs?		
Water Leaking?		
Ponding?		
Deteriorating Walls?		
Trash?	X	X
Graffiti?		
Station Failures	1	1

#### **Total Station Failures: 2/14**

## Nassau Avenue (G)

Observed	Interior	Exterior
Rats?		
Broken Stairs?		
Water Leaking?		
Ponding?		
Deteriorating Walls?		
Trash?		
Graffiti?		
Station Failures	0	0

### **Total Station Failures: 0/14**

### Park Place (2/3)

Observed	Interior	Exterior
Rats?		
Broken Stairs?		
Water Leaking?	X	
Ponding?	X	
Deteriorating Walls?	X	
Trash?	X	
Graffiti?	X	
Station Failures	5	0

### **Total Station Failures: 5/14**

## Prince Street (N/R)

Observed	Interior	Exterior
Rats?		
Broken Stairs?		
Water Leaking?		
Ponding?	X	
Deteriorating Walls?		X
Trash?	X	
Graffiti?		X
Station Failures	2	2

#### **Total Station Failures: 4/14**

[60]

### **Rector Street (1)**

Observed	Interior	Exterior
Rats?	X	
Broken Stairs?		
Water Leaking?		
Ponding?		
Deteriorating Walls?	X	X
Trash?	X	
Graffiti?	X	X
Station Failures	4	2

### **Total Station Failures: 6/14**

### **Rector Street (R)**

Observed	Interior	Exterior
Rats?		
Broken Stairs?		X
Water Leaking?	X	
Ponding?	X	X
Deteriorating Walls?	X	X
Trash?	X	X
Graffiti?	X	X
Station Failures	5	5

### **Total Station Failures: 10/14**

## Second Avenue (F)

Observed	Interior	Exterior
Rats?	X	
Broken Stairs?		
Water Leaking?	X	
Ponding?	X	
Deteriorating Walls?		X
Trash?	X	X
Graffiti?	X	X
Station Failures	5	3

#### **Total Station Failures: 8/14**

## South Ferry (1)

Observed	Interior	Exterior
Rats?		
Broken Stairs?		
Water Leaking?	X	
Ponding?	X	
Deteriorating Walls?	X	
Trash?	X	X
Graffiti?	X	
Station Failures	5	1

#### **Total Station Failures: 6/14**

[64]

# **Spring Street (6)**

Observed	Interior	Exterior
Rats?		
Broken Stairs?		
Water Leaking?	X	
Ponding?	X	
Deteriorating Walls?	X	X
Trash?		
Graffiti?		
Station Failures	3	1

### **Total Station Failures: 4/14**

## Spring Street (C/E)

Observed	Interior	Exterior
Rats?		
Broken Stairs?		X
Water Leaking?		
Ponding?	X	X
Deteriorating Walls?		X
Trash?		X
Graffiti?	X	X
Station Failures	2	5

#### **Total Station Failures: 7/14**

[66]

### Wall St (2/3)

Observed	Interior	Exterior
Rats?		
Broken Stairs?	X	X
Water Leaking?	X	
Ponding?	X	
Deteriorating Walls?		X
Trash?	X	
Graffiti?	X	
Station Failures	6	2

### **Total Station Failures: 8/14**

### Wall St (4/5)

Observed	Interior	Exterior
Rats?		
Broken Stairs?		
Water Leaking?		
Ponding?		
Deteriorating Walls?	X	X
Trash?	X	X
Graffiti?		X
Station Failures	2	3

### **Total Station Failures: 5/14**

## Whitehall Street (R)

Observed	Interior	Exterior
Rats?		
Broken Stairs?		
Water Leaking?	X	
Ponding?	X	
Deteriorating Walls?		
Trash?	X	X
Graffiti?		
Station Failures	3	1

### **Total Station Failures: 4/14**

### World Trade Center (E)

Observed	Interior	Exterior
Rats?		
Broken Stairs?		X
Water Leaking?		
Ponding?	X	
Deteriorating Walls?	X	
Trash?		
Graffiti?		
Station Failures	2	1

#### **Total Station Failures: 3/14**

## York Street (F)

Observed	Interior	Exterior
Rats?		
Broken Stairs?		
Water Leaking?		
Ponding?		
Deteriorating Walls?		
Trash?		
Graffiti?	X	
Station Failures	1	0

#### **Total Station Failures: 1/14**

### **Appendix A – List of Stations Surveyed**

Subway Stations	in District 26
Bedford Ave (L)	Flushing Ave (G)
Bergen St (F/G)	Franklin St (1)
Bleecker St (6)	Fulton St (2/3)
Borough Hall (2/3)	Fulton St (4/5)
Borough Hall (4/5)	Fulton St (A/C)
Bowery (J/Z)	Fulton St (J/Z)
Bowling Green (4/5)	Grand St (B/D)
Broad St (J/Z)	Greenpoint Ave (G)
Broadway (G)	Hewes St (J/M)
Broadway-Lafayette St (B/D/F/M)	High St (A/C)
Brooklyn Bridge – City Hall	Lorimer St (J/M)
(4/5/6)	
Canal St (1)	Marcy Ave (J/M/Z)
Canal St (6)	Nassau Ave (G)
Canal St (A/C/E)	Park Place (2/3)
Canal St (J/Z)	Prince St (N/R)
Canal St (N/Q/R)	Rector St (1)
Carroll St (F/G)	Rector St (R)
Chambers St (1/2/3)	2 <sup>nd</sup> Ave (F)
Chambers St (A/C)	South Ferry (1)
Chambers St (J/Z)	Spring St (6)
City Hall (R)	Spring St (C/E)
Clark Street (2/3)	Wall St (2/3)
Cortlandt St (R)	Wall St (4/5)
Court Street (R)	Whitehall St (R)
Delancey St (F)	World Trade Center (E)
East Broadway (F)	York St (F)
Essex St (J/M/Z)	

#### **Appendix B – The Survey**

#### **Interior Survey**

#### 1) Platform:

Location: Identify platform (uptown/downtown, express/local, front/middle/back of train)

Observed Conditions:

Rats (# observed):
Water leaking:
Ponding/Puddles:
On Platform:
On Tracks:
Graffiti:
Trash:
On Platform:
On Tracks:
Broken/Decrepit Tiles/Walls:

Other (explain):

Location: Identify platform (uptown/downtown, express/local, front/middle/back of train)

**Observed Conditions:** 

Rats (# observed):
Water leaking:
Ponding/Puddles:
On Platform:
On Tracks:
Graffiti:
Trash:
On Platform:
On Tracks:
Broken/Decrepit Tiles/Walls:

Other (explain):

#### 2) Stairwells:

Location Identify platform (uptown/downtown, express/local):

**Observed Conditions:** 

Rats:	
Broken Stairs:	
Water leaking:	
Ponding/Puddles:	
Graffiti:	
Broken/Decrepit Tiles/Walls:	
Trash:	

Other (explain):

#### Location Identify platform (uptown/downtown, express/local):

**Observed Conditions:** 

Rats:
Broken Stairs:
Water leaking:
Ponding/Puddles:
Graffiti:
Broken/Decrepit Tiles/Walls:
Trash:

Other (explain):

Location	
Identify platform (uptown/dov	wntown, express/local):

**Observed Conditions:** 

Rats:	
-------	--

Broken Stairs:	
Water leaking:	
Ponding/Puddles:	
Graffiti:	
Broken/Decrepit Tiles/Walls:	
Trash:	

Other (explain):

Location Identify platform (uptown/downtown, express/local):

**Observed Conditions:** 

Rats:	
Broken Stairs:	
Water leaking:	
Ponding/Puddles:	
Graffiti:	
Broken/Decrepit Tiles/Walls:	
Trash:	

Other (explain):

#### 3) Elevators:

Location: Identify platform (uptown/downtown, express/local)

Observed conditions:

- \_\_\_\_Out of service
- \_\_\_\_\_Signs indicate service status / completion date
- \_\_\_\_\_Signs indicate alternate service options \_\_\_\_\_Other (explain):

Location: Identify platform (uptown/downtown, express/local)

Observed conditions:

Out of service

\_\_\_\_\_Signs indicate service status / completion date \_\_\_\_\_Signs indicate alternate service options

Other (explain):

#### 4) Escalators:

Location: Identify platform (uptown/downtown, express/local)

Observed conditions:

\_\_\_\_Out of service \_\_\_\_\_Signs indicate service status / completion date \_\_\_\_\_Signs indicate alternate service options \_\_\_\_\_Other (explain):

Location: Identify platform (uptown/downtown, express/local)

Observed conditions:

\_\_\_\_Out of service \_\_\_\_\_Signs indicate service status / completion date \_\_\_\_\_Signs indicate alternate service options \_\_\_\_\_Other (explain):

#### **Exterior Survey**

#### 1) Stairwells:

#### Location

Identify specific location, including address or landmark directly adjacent:

Observed conditions:

Rats:	
Broken Stairs:	
Water leaking:	
Ponding/Puddles:	
Graffiti:	
Broken/decrepit tiles:	
Trash:	

Other (explain):

#### Location

Identify specific location, including address or landmark directly adjacent:

Observed conditions:

Rats:	
Broken Stairs:	
Water leaking:	
Ponding/Puddles:	
Graffiti:	
Broken/decrepit tiles:	
Trash:	

Other (explain):

#### Location

Identify specific location, including address or landmark directly adjacent:

Observed conditions:

Rats:	
Broken Stairs:	
Water leaking:	
Ponding/Puddles:	
Graffiti:	
Broken/decrepit tiles:	
Trash:	

Other (explain):

#### <u>Location</u> Identify specific location, including address or landmark directly adjacent:

Observed conditions:

Rats:	
Broken Stairs:	
Water leaking:	

Ponding/Puddles: \_\_\_\_\_ Graffiti: \_\_\_\_\_ Broken/decrepit tiles: \_\_\_\_\_ Trash:\_\_\_\_\_

Other (explain):

#### 2) Entrance Elevators:

Location:

Identify specific location:

Observed conditions:

\_\_\_\_Out of service \_\_\_\_\_Signs indicate service status / completion date \_\_\_\_\_Signs indicate alternate service options \_\_\_\_\_Other (explain):

#### Location:

Observed conditions:

\_\_\_\_Out of service \_\_\_\_\_Signs indicate service status / completion date \_\_\_\_\_Signs indicate alternate service options \_\_\_\_\_Other (explain):

#### 3) Entrance Escalators:

#### Location:

Observed conditions:

\_\_\_\_Out of service \_\_\_\_\_Signs indicate service status / completion date \_\_\_\_\_Signs indicate alternate service options \_\_\_\_\_Other (explain):

#### Location:

Observed conditions:

\_\_\_\_Out of service \_\_\_\_\_Signs indicate service status / completion date \_\_\_\_\_Signs indicate alternate service options \_\_\_\_\_Other (explain):

#### 4) General Condition of Lobby/Station:

Location: (Dual, Downtown, or Uptown Lobby)

Observed conditions:

Rats:	
Water leaking:	
Ponding/Puddles:	
Graffiti:	
Trash:	
Broken/decrepit tiles:	

Other (explain):

Location (Dual, Downtown, or Uptown Lobby):

Observed conditions

Rats:	
Water leaking:	
Ponding/Puddles:	
Graffiti:	
Trash:	
Broken/decrepit tiles:	

Other (explain):